

2023 VOLUNTER HANDBOOK





2023 POLICIES + PROCEDURES

Upon Arrival



All volunteers will be asked to park in the Gravel Lot across the street from the Blessings Clubhouse. Upon arrival, volunteers should check-in at the Volunteer Headquarters (Razorback Indoor Practice Facility). Carts will be available outside the center to shuttle volunteers to their respective committee locations when walking is not feasible.



Once checked-in, breakfast and lunch will be available for volunteers. Drinks and light snacks will be available for grab and go at the Volunteer Headquarters, as well.

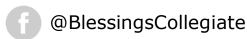
Volunteer Onsite Transportation



Shuttle golf carts will be staged outside Volunteer Headquarters as well as at Hole #9 Green/Hole #10 tee to provide rides to volunteers. In addition, the Volunteer Services team will have Transportation Cards with the phone number to request a ride if you are at a specific hole and need a ride back to the Clubhouse.

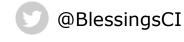
Connect With Us

Make sure to follow the #BlessingsCollegiate on social media to stay up to date with tournament news + information. Tournament details will also be shared on the website, www.BlessingsCollegiate.com.









2023 VOLUNTEER HANDBOOK

Important Contacts

CASSIE COBB

Volunteer Co-Lead (989) 293-5066 ccobb@outlyr.com

KIARA PETERMAN

Volunteer Co-Lead (616) 350-6595 kpeterman@outlyr.com

PAYTON ENZBRENNER

Volunteer Support (785) 554-2348 penzbrenner@outlyr.com

Radio Channels

| Channel 1 | Rules |
|-----------|------------|
| Channel 2 | Operations |
| Channel 4 | Scoring |

Channel 6 Security + First Aid + EMS

Channel 7 Supply Distribution

Channel 8 Marshals
Channel 10 Carts
Channel 11 Volunteers
Channel 12 Open A

Volunteer Center Hours of Operation

 Sunday
 7:00am - 6:00pm

 Monday
 7:00am - 6:00pm

 Tuesday
 7:00am - 6:00pm

 Wednesday
 7:00am - 6:00pm

Evacuation Plan

Hole 1 2 3 4 5 6 7 8 9

| TEE | W | W | Α | А | Α | В | В | С | С |
|---------|---|---|---|---|---|---|---|---|---|
| FAIRWAY | W | Α | - | Α | В | - | В | - | D |
| GREEN | W | Α | Α | Α | В | В | С | C | D |

Hole 10 11 12 13 14 15 16 17 18

| TEE | D | D | D | D | Е | Α | Α | W | W |
|---------|---|---|---|---|---|---|---|---|---|
| FAIRWAY | D | D | D | 1 | Е | Α | Α | 1 | W |
| GREEN | D | D | D | D | Ε | Α | Α | W | W |

W - Walk to the Blessings Clubhouse

A - Carts located between 4 green and 16 fairway

B - Carts located players left of hole 6

C – Carts located players right of 7 near maintenance

D – Carts located behind between 10 tee/12 green

E – Carts located players right of 14 fairway on Dornoch Dr.

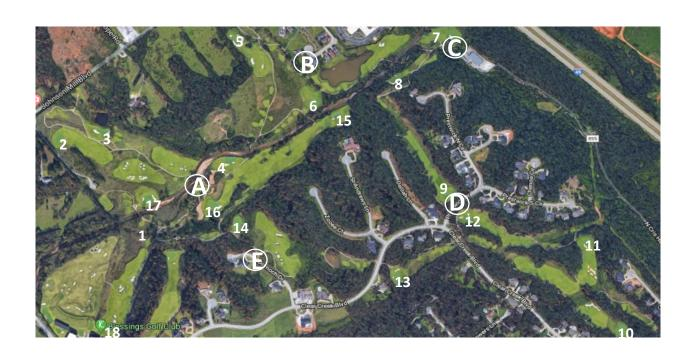
At the appropriate time, those volunteers who require transportation back on the course should assemble in front of Volunteer Headquarters. Carts will be stationed there with hole numbers and/or areas specified.





IMPORTANT VOLUNTEER NOTES

Evacuation Map





Onsite Locations

Blessings Golf Club 5826 Clear Creek Blvd, Fayetteville, AR 72704

VOLUNTEER HEADQUARTERS

Razorback Practice Center

VOLUNTEER PARKING

Blessings Gravel Lot – Across Street from Clubhouse

ADMISSIONS

Clubhouse Parking Lot